

Bulletin Board Guide

We hope you'll enjoy creating this fun IXL bulletin board in your classroom! Here are some handy tricks to customize this kit for your students.

Tips and tricks

🍀 Go green

- For the elements that need updating, save paper by laminating or using sheet protectors! Then, you can use dry-erase markers to record and update your students' progress.

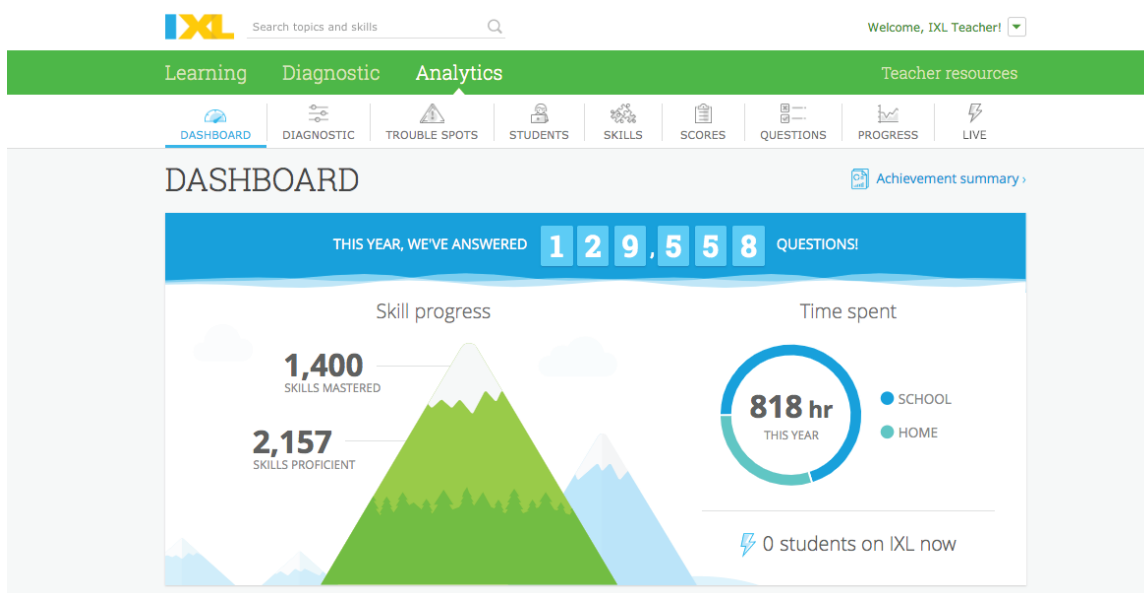
👤 Personalize it

- You know what motivates your students best. Print out and showcase the sections that will speak to them!
- Use the editable student leaderboard page to create your own measures of success! Some ideas are: Most Improved, Awesome Progress, and Diagnostic Master.

Dive into Data

📊 Celebrating class milestones

- Your [IXL Analytics Dashboard](#) has all of the information you need to showcase your class's progress this year!





Dive into Data

🔄 Updating student leaderboards

- We recommend using the [Students Quickview report](#)! Adjust the fields at the top based on the time frame you'd like to use. Then, scroll down to Students, and choose Sort by Time and Questions.
- To see which student has mastered the most skills so far this school year, check out the Mastered column in the [Progress and Growth report](#).

📅 Skill of the Day

- When you've found a skill you want the whole class to work on, you can highlight it here! Be sure to include the 3-digit Skill ID — students can type this into the search bar to find the skill instantly.
 - Tip: Afterwards, use the [Skill Analysis report](#) to dive into your class' progress!
-


More printable fun

- **IXL Rockstars** are students who have reached 10,000 questions, or classes who have reached 100,000 questions! You can create a space to measure progress and/or celebrate students who have reached this milestone — and feel free to use our other fun [Rockstar printables](#)!
- Create your own **Certificates Center** of special [certificates](#) you want to display. If there's not enough room on the bulletin board, you can try filling up an unused space in your classroom!



This year, we've answered

questions!



Our Progress



Skills Mastered

Skills Proficient



Time Spent



hours this year



Time Spent



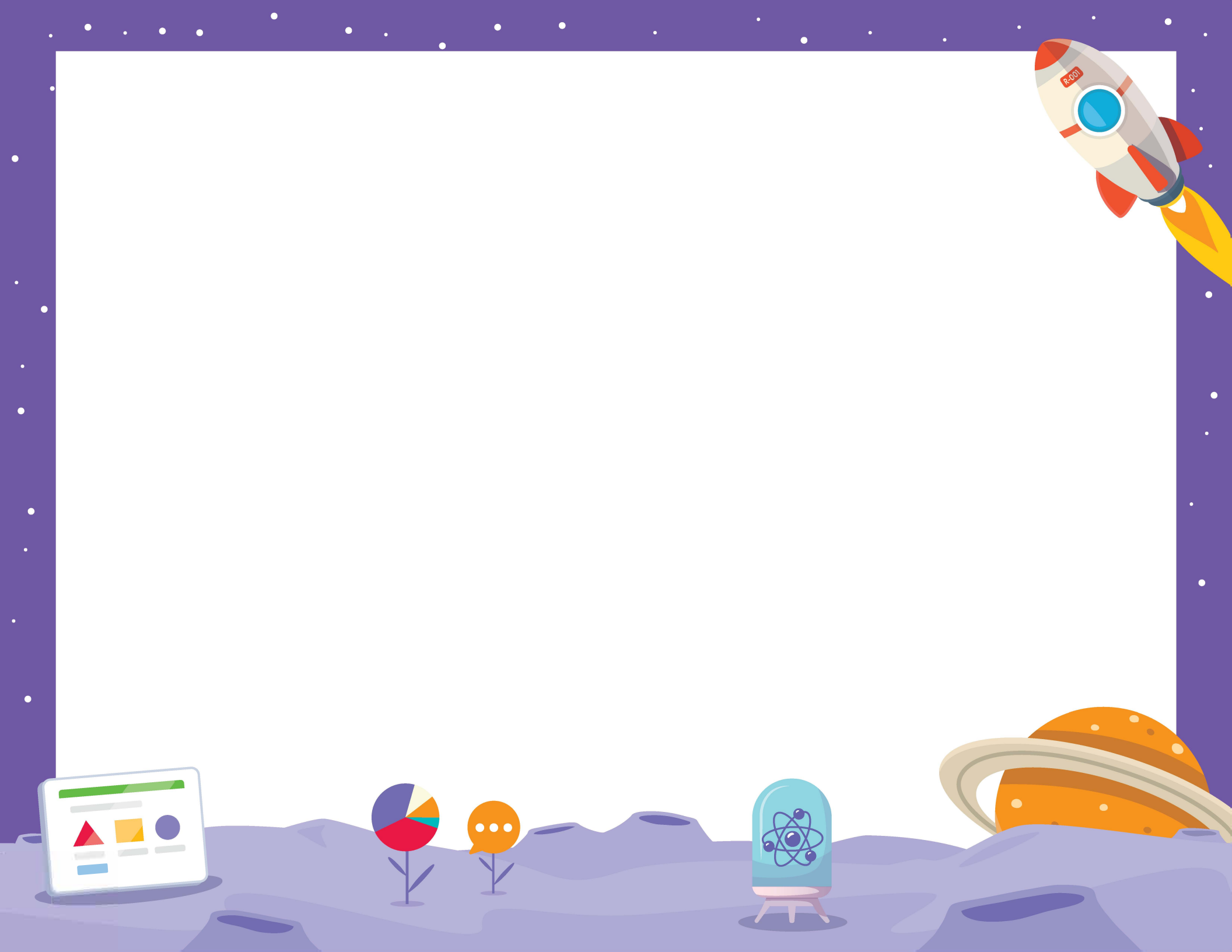


Questions Answered



Skills Mastered







Skill name

Skill ID





Skill name

Skill ID



Brilliant!

Great
Job!



amazing



Class Milestones



Leaderboard



Skill of the day

Certificates



Center





Tips and tricks

Rockstar



stage





IXL

Corner





Our class
excels with

IXL